

News Release

16:00 (GMT +8) November 5, 2010 DGBAS, Taipei



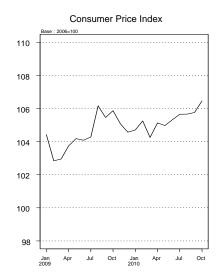
The Price Indices for October 2010

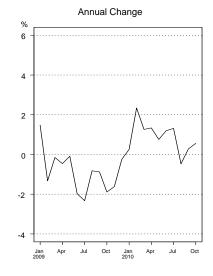
Consumer Price Indices (CPI)

The CPI in October 2010 was 106.46 (2006=100), rising 0.66% from previous month. Due mainly to new clothes became available in the market, causing Clothing prices went up 12.55%. Besides, impact by Typhoon Megi, prices of Vegetables and Fruits increased 10.61% and 6.84% respectively, while Water, Electricity & Gas Supply prices decreased 6.78% for ending of summer electricity rates application, Household Operations moved down 4.15% because of falling back of nannies fees as ending of Mid-Autumn Festival. The General Index excluding Fruits, Vegetables, Fish, Shellfish and Energy, i.e. core CPI, moved up 0.48%.

The annual change for CPI in October 2010 increased by 0.56%, due primarily to having been applied taxation reduction of motor vehicle excise during last year and Fuels & Lubricants went up, led the prices of Transportation & Communication to move up 1.22%, in addition, tour fees for traveling overseas escalated to reflect cost, while Fruits prices went down 9.36%. The core CPI rose 0.57%.

For the first ten months of 2010, the CPI increased by 0.88% over the same period of previous year, as prices of Commodity went up 1.71% and Service moved up 0.21%. The core CPI increased 0.35%.





CPI-Living Necessaries

The CPI-Living Necessaries is compiled basing on 424 CPI items. It includes three categories of CPI-Living Necessaries: Category A includes prices of Food, Water, Electricity & Gas Supply of Housing and Fuels & Lubricants of Transportation (190 items and 33.0% weights of CPI). Category B covers Category A and Education & Entertainment prices (244 items and 50.2% weights of CPI). Category C is the daily necessities, such as Food, Clothing, Water, Electricity & Gas, Fuels & Lubricants, Medical Care Services, and some items fall under segments of Communication and Personal Care Services (239 items and 42.7% weights of CPI).

The CPI-Living Necessaries in October 2010, compared with the previous month: Index of Category A was 114.09 (2006=100), went up 0.68%, Category B was 109.64, increased 0.49% and Category C was 111.24, moved up 1.39%.

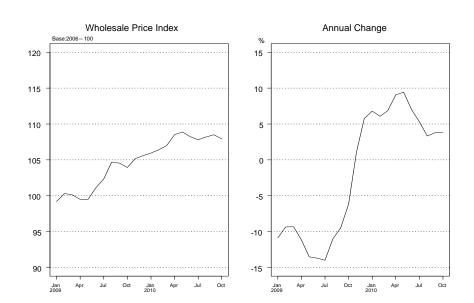
Wholesale Price Indices (WPI)

The WPI in October 2010 was 107.93 (2006=100), decreasing 0.53% from previous month, due mainly to 2.95% appreciation of Taiwan Dollar to U.S. Dollar. Besides, Water Supply, Electricity & Gas prices declined 5.36% for ending of summer rates application. Prices of imported Iron ores moved down which led Other Mineral Products prices to decrease 7.71%, prices of

Electronic Parts & Components went down 1.99%, whereas Crude Petroleum & Natural Gas and Chemical Material moved up 3.08% and 1.48% individually. Domestic Sales Excluding Imports prices rose 0.23%; Imports and Exports prices went down 0.45% and 1.35% separately.

The annual change of WPI in October 2010, comparing with the same month of 2009, increasing 3.84%, due mainly to prices escalation of imported Iron ores which causing Other Mineral Products price increased 42.15%, in addition, prices of Chemical Material and Basic Metal moved up 17.08% and 15.89% individually. Domestic Sales Excluding Imports prices rose 5.32%; Imports and Exports prices went up 5.40% and 0.81% separately.

For the first ten months of 2010, the WPI increased 6.12% compared with the same period of previous year, of which the Import and Export prices went up 7.87% and 2.72% individually.



Statistical Tables

Table1 The Changes of Consumer Price Indices
Table2 The Changes of Wholesale Price Indices

Table3 The Changes of Import Price Indices

Table4 The Changes of Export Price Indices

For Further Information:

Statistics Database: http://eng.stat.gov.tw/

DGBAS news releases on the Internet: http://eng.dgbas.gov.tw/

Tel: +886-2-23803449; Fax: +886-2-23803465